







Investor Presentation – September 2017

### Safe Harbour



This presentation and the accompanying slides (the "Presentation"), which have been prepared by **Cords Cable Industries Limited** (the "Company"), have been prepared solely for information purposes and do not constitute any offer, recommendation or invitation to purchase or subscribe for any securities, and shall not form the basis or be relied on in connection with any contract or binding commitment what so ever. No offering of securities of the Company will be made except by means of a statutory offering document containing detailed information about the Company.


This Presentation has been prepared by the Company based on information and data which the Company considers reliable, but the Company makes no representation or warranty, express or implied, whatsoever, and no reliance shall be placed on, the truth, accuracy, completeness, fairness and reasonableness of the contents of this Presentation. This Presentation may not be all inclusive and may not contain all of the information that you may consider material. Any liability in respect of the contents of, or any omission from, this Presentation is expressly excluded

Certain matters discussed in this Presentation may contain statements regarding the Company's market opportunity and business prospects that are individually and collectively forward-looking statements. Such forward-looking statements are not guarantees of future performance and are subject to known and unknown risks, uncertainties and assumptions that are difficult to predict. These risks and uncertainties include, but are not limited to, the performance of the Indian economy and of the economies of various international markets, the performance of the industry in India and world-wide, competition, the company's ability to successfully implement its strategy, the Company's future levels of growth and expansion, technological implementation, changes and advancements, changes in revenue, income or cash flows, the Company's market preferences and its exposure to market risks, as well as other risks. The Company's actual results, levels of activity, performance or achievements could differ materially and adversely from results expressed in or implied by this Presentation. The Company assumes no obligation to update any forward-looking information contained in this Presentation. Any forward-looking statements and projections made by third parties included in this Presentation are not adopted by the Company and the Company is not responsible for such third party statements and projections.



# A Specialized Control and Instrumentation Cable Company





95% of our orders are based on customer specifications

85% of our cables constitute
Instrumentation & Data Cables
and 15% is Power Cables

Long standing customer relationships of over 20 years

The company will benefit from the modernization and upgradation of infrastructure

We have approvals from large public sector as well as private customers

Current Capacity stands at 65,000 Kms. p.a.



# ... offering Wide Range of Products to Multiple Industries

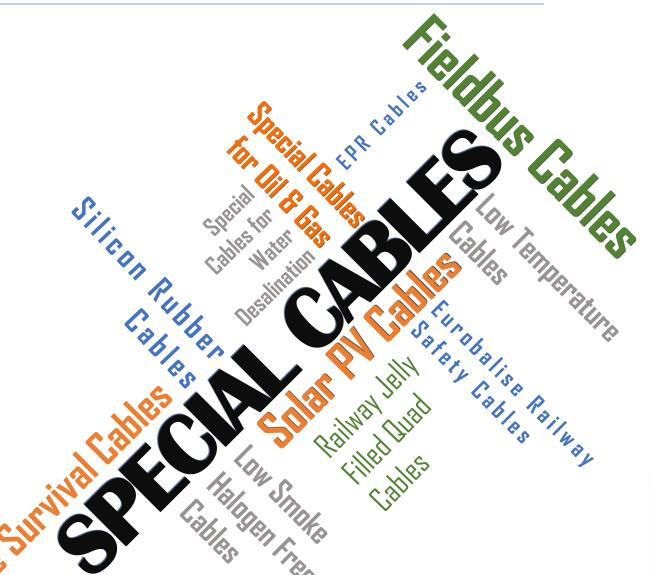


**Instrumentation Cables** 

**Thermocouple Cables** 

**Control Cables** 

**LV Power Cables** 





### ... with a Diverse Portfolio of Products



### Catering to the New Age Demand

#### **Thermocouple Cables**

#### **Application:**

✓ Used to extend thermocouple circuits from the sensor to reference unit

#### **Control & Electrical Wiring Cables**

#### **Application:**

- ✓ Control Cables: Used in interconnection of process control, communication and panel control systems
- ✓ Electrical Wiring Cables: Used for electric power, lighting & internal wiring

#### **Instrumentation, Signal and Data Cables**

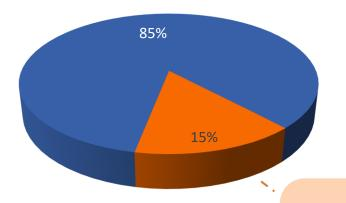
#### **Application:**

- ✓ Used in data acquisition systems, computer networking, PA systems, digital control / measuring & communication systems
- ✓ Specially designed to transmit signals without any external interference



Instrumentation & Data Cables

Power Cables



#### **And Traditional Demand**

#### **LV Power Cables**

#### **Application:**

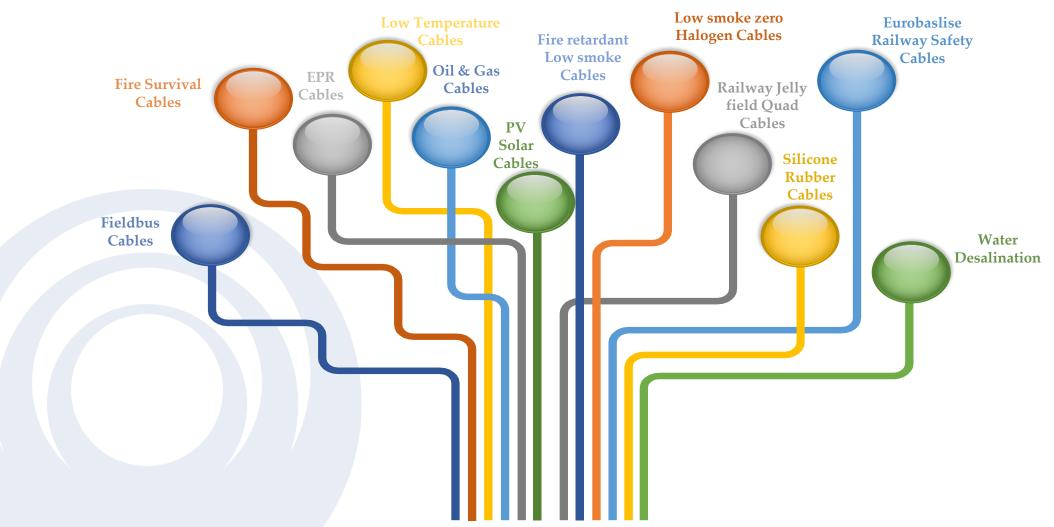
✓ Used in connection of power supply to residential, commercial & industrial units



# ... bringing Constant Innovation



### Special cables

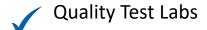




# ... with Focus on Quality



### Consistent Quality check at every stage





Product Design

Choice of Vendors

Manufacturing Process

Human Resource Development

Customer service

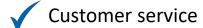


### In-house R&D and Innovations team

R&D team of 5 people

Aim at Innovation & Development of new varieties of cables at regular time intervals

#### Garnered a name for



✓ Timely deliveries

Efficient order execution

# 95% all Products as per Customer Specifications ensuring

High Customer Recall

First Choice for Customers

Repeat Orders







# ... Experienced Management Team





Naveen Sawhney Chairman & MD

A Mechanical Engineer and a PG Diploma in Marketing Management. Has an experience of over 45 years in the Cables Industry. His Vast experience, long-term vision, entrepreneurial abilities & strategic planning have led the Company towards growth and diversification.



**Sanjeev Kumar** Whole Time Director

Holds Cost and Management Accountant degree from ICWAI.

Has 15 years of experience including 5 years in Cables Industry.



Holds Chartered Accountant degree from ICAI. Has 20 years experience in Finance control, Audit and Taxation.





Varun Sawhney
VP (Marketing, IT & HR)

MBA from Leeds Metropolitan University, UK & BE (Computers).

Played a vital role in implementation of Designing, Costing & ERP systems of the company



Bachelors of Science in Business Economics from Syracuse University, New York; Executive Post Graduate Diploma in Management (Finance) & Bachelors Of Commerce (Honors). Has been instrumental in handling the Banking & Finance department of the company.





# ... with Strong Core Values



#### **Honour Commitments**



Strive for long-term relations and partnerships with customers, vendors and business associates

Focus on product-development based on ever-changing needs of our customers

**Ensure Dignity of Labour** 

Advancement in Technology

Enhancement and Development of our Human Resource



# ... Long Term Customer Relationship



#### **Domestic**

### Over 20 years of Relationship



























### International









المتميز للتجهيزات الصناعية والفنية شمم م **EXCEL TECHNICAL & INDUSTRIAL SUPPLIES LLC** 























**SIEMENS** 

asianpaints



Honeywell

















**PHARMA** 







A Navratna Company

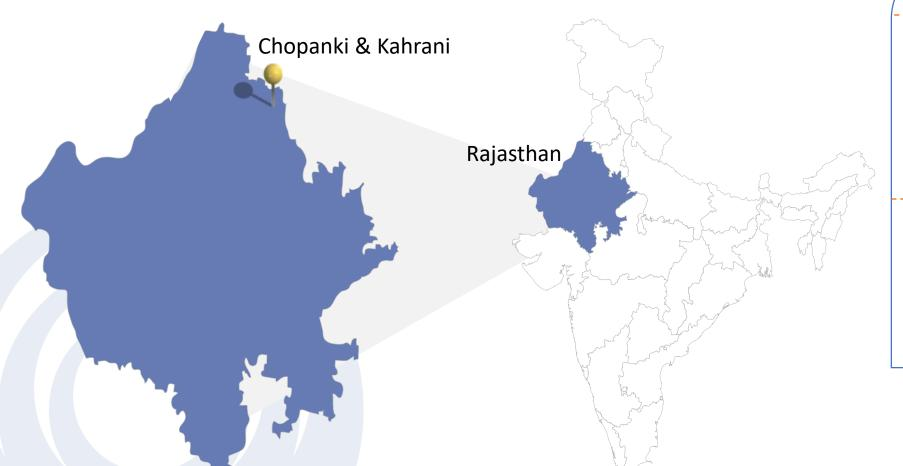


TATA STEEL



# ... State of the Art Manufacturing Facilities





### **Chopanki Unit**

- Capacity of 30,000 Kms
- Manufactures LV Power, Instrumentation, Control & Special cables

### **Kahrani Unit**

- Capacity of 35,000 Kms
- Manufactures Control, Instrumentation, Fieldbus, PV Solar, EPR Insulated & other Special Cables



# ... Certifications & Client Approvals



- Manufacture cables conforming to International standards such as: EN, BS, IEC, VDE
- Hold BIS certification for all types of cables conforming to IS:1554(1)/1988 and IS:694-90
- Quality Management System is ISO 9001:2008 Certified
- Environment Management System is ISO 14001:2004 Certified
- Health and Safety System is BS OHSAS 18001:2007 Certified from TUV Rheinland

#### Type Tested by



### **Major Approvals**





## ... Awards & Recognitions

### CORDS THE IDEAL CONNECTION

#### Forbes Best Under a \$ Billion - 2008



#### **International Quality Crown Award – 2011**



**Ratna Shiromani Award** 





International Business Times 1000 Fastest Growing Companies – 2012









# Key beneficiary of Modernisation and Upgradation of India



### Backbone to Key Industries driving India's Future...


Renewable Power



Freight Corridor



Oil & Gas



**FMCG** 



**Smart Cities** 



Transmission & Distribution



Metro Rail



Refineries



Chemicals



Cement



**Nuclear & Thermal Power** 



Airport Development



Water Desalination



**Fertilisers** 



**Sewage Treatment** 



**Building Automation** 



# ... with Multiple Growth Drivers across Sectors





#### **Freight Corridor**

- Indian Railways to build 2 world-class Freight Corridors
- Approx. Rs. 2 lac Cr to be spend for Freight Corridors + Electrification & Doubling and for Electrification + Traffic facilities
- Railways to make investment of over Rs. 8,00,000 Cr over the period of 2015-2020

#### **Metro Rail Projects**

- Proposal to implement metro rail systems in 40 cities
- Currently 520 km of Metro Rail lines under construction
- Total Investment outlay of Rs. 5 lakh crore earmarked by Union Government

#### **Smart cities & Infrastructure**

- Govt. to develop 100 smart cities with an investment of Rs 480 Bn by 2020
- Over FY18-22 Investments in the Roads sector is expected to be of Rs. 10.4 Tn

#### Oil & Gas

• Increase in safety measures, Replacement and new demand for speciality cables such as fire retardant and control cables to pick up as safety standards increase

#### **Hydrocarbons**

Refining companies to invest Rs 80,000 crore to upgrade refineries to meet Euro VI norms by 2020

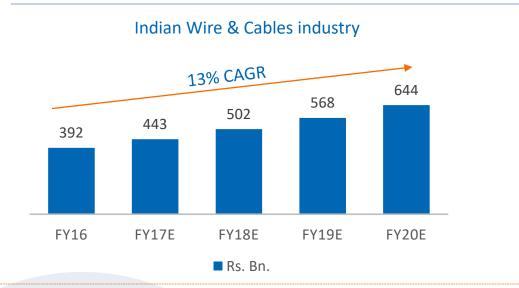
#### **Power Sector**

- Expected bid out of transmission projects worth ₹1 trillion over the next two-three years.
- Expect 25-26 GW of solar PV capacity additions over FY17-19
- Expect the power cables market to expand 1.5-1.7x in the next 3 years

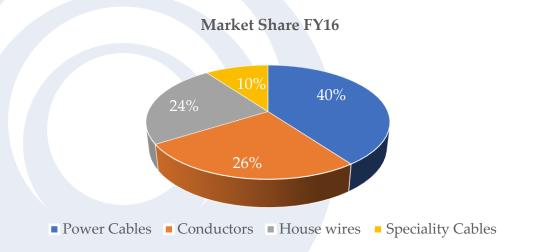


# ... Dominance to grow beyond the Industry









#### Sectors Driving Increase in Demand

- **\*** Freight Corridor Projects
- Metro Rail Projects
- Smart Cities
- Boost to Infrastructure
- **\*** Hydrocarbon Sector
- Investments in Power Sector



# Supported by Technologically Advanced Facilities



### **Chopanki Unit**





### **Kahrani Unit**







# With the Capabilities to Double the Production



# Key initiatives leading to strong Industrial growth

- Indian Wire & Cables industry expected to grow by 13%
- High thrust of the Current
  Government on Infrastructure
  projects increasing scope for
  Speciality Data Cables

### With Cords leadership in Cable Space

- Emphasis on Quality
- ✓ Valued long term Client Relationships
- Diverse Portfolio of Products
- Constant Innovation
- State of the Art Manufacturing Facility
- Certifications
- Awards & Recognitions

### Low Investment for growth

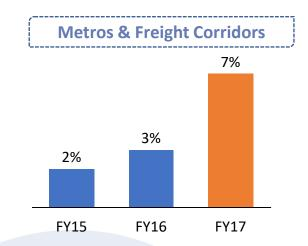
- ✓ Current Capacity − 65,000 Kms p.a.
- Capacity Utilization of ~55%

**Creating strong business fundamentals** 

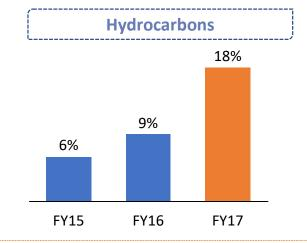


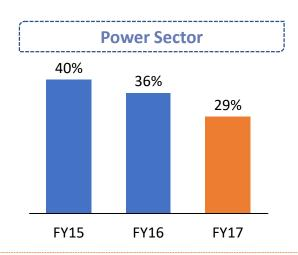
### Increasing Focus on Sunrise Sectors

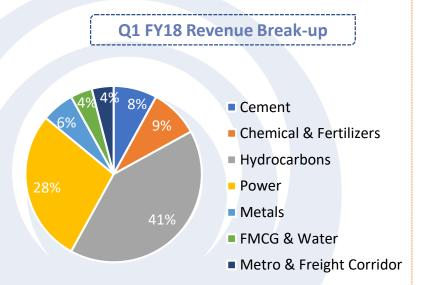




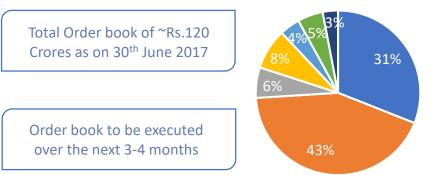
### **Percentage Contribution to Revenues**







#### **Order Book Break-up**



- PowerHydocarbon
- Metros/Railways/Freight Corridor
- Cement
- FMCG/Industry Sector/Water
- Ferrous & Non-Ferrous Metals
- Chemicals & Fertilizers

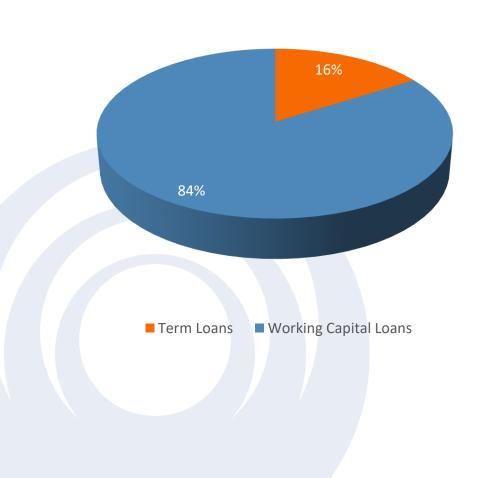




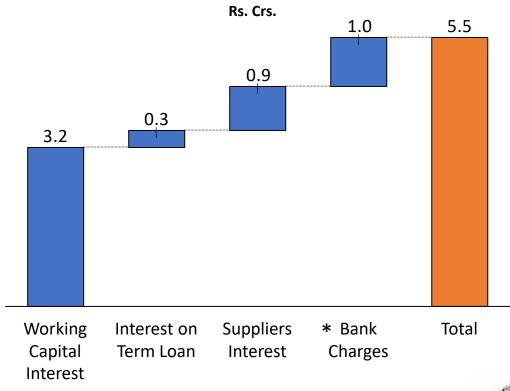
# Net Debt to Equity of 0.32 x







### Q1 FY18 Finance Cost Break up



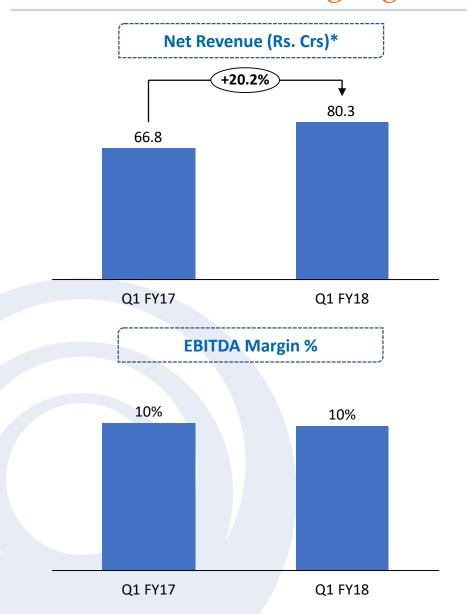
### \* Bank Charges are inclusive of:

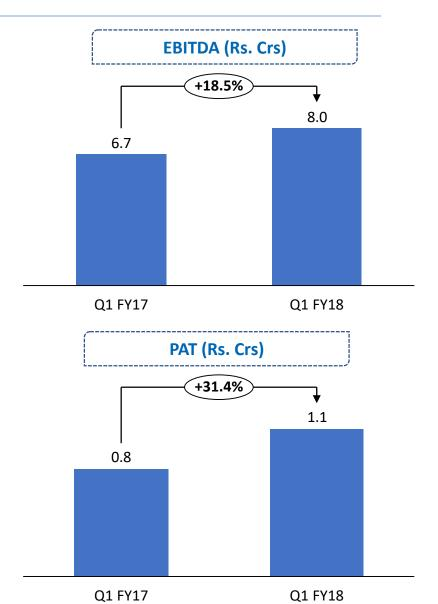
- BG/LC Commission
- Non Fund opening/closing Charges
- Processing Fee
- Other bank Charges



# Q1 FY18 Financial Highlights









## Profit & Loss Statement



Particulars (Rs. Crs)	Q1FY18 #	Q1FY17 #	YoY	FY17	FY16	YoY
Net Revenue*	80.3	66.8	20.2%	323.4	283.3	14.1%
Direct Expenses	63.3	51.4		254.8	218.2	
Employee Expenses	3.7	3.2		13.7	14.8	
Other Expenses	5.3	5.4		21.9	21.0	
EBITDA	8.0	6.7	18.5%	33.0	29.3	12.6%
EBITDA Margin	9.9%	10.1%		10.2%	10.3%	
Other Income	0.5	0.4		2.1	1.9	
Depreciation	1.3	1.0		5.5	5.4	
EBIT	7.1	6.1	16.0%	29.6	25.7	15.1%
EBIT Margin	8.1%	8.3%		9.2%	9.1%	
Finance costs	5.5	4.9		21.9	20.9	
РВТ	1.6	1.2	34.4%	7.7	4.9	57.5%
Tax	0.6	0.4		2.6	1.8	
PAT	1.1	0.8	31.4%	5.0	3.1	62.0%
PAT Margin	1.2%	1.1%		1.6%	1.1%	

<sup>\*</sup> Net Revenue=Gross Revenue – Excise Duty

<sup>#</sup> As per IndAS

# Balance Sheet



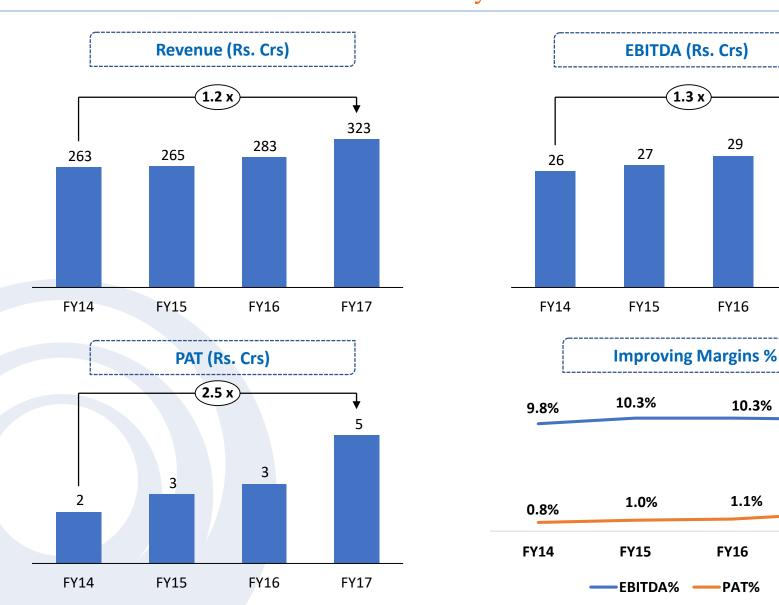
Particulars (Rs. Crs)	Mar-17	Mar-16
Shareholders Fund	122.9	118.0
Share Capital	14.5	14.5
Reserves & Surplus	108.4	103.5
Total Non Current Liabilities	21.1	13.6
Long Term Borrowings	10.5	3.3
Deferred Tax liabilities	7.8	7.8
Other Long Term Liabilities	1.7	1.7
Long Term Provision	1.1	0.9
Total Current Liabilities	135.4	151.1
Short Term Borrowings	53.3	52.1
Trade Payables	69.9	86.4
Other Current Liabilities	10.4	11.8
Short term provision	1.8	0.7
TOTAL EQUITY & LIABILITIES	279.4	282.8

Particulars (Rs. Crs)	Mar-17	Mar-16
Total Non Current Assets	93.1	97.8
Fixed Assets	90.2	95.2
Long term loans & advances	2.9	2.6
Total Current Assets	186.3	185.0
Current Investments	0.4	0.2
Inventories	47.4	48.3
Trade Receivables	93.4	94.5
Cash & Cash Equivalents	23.8	18.9
Short Term loans & Advances	17.4	18.1
Other current asset	3.7	5.0
TOTAL ASSETS	279.4	282.8



# Consistent Performance over the years







FY17

10.2%

1.6%

**FY17** 





#### **Cords Cable Industries Limited**

CIN: L74999DL1991PLC046092

Mrs. Garima Pant, CS csco@cordscable.com

www.cordscable.com

# $SGA \underline{\tt Strategic\ Growth\ Advisors}$

**Strategic Growth Advisors Pvt. Limited** 

CIN: U74140MH2010PTC204285

Mr. Pratik R. Shah pratik.shah@sgapl.net +91 97692 60769

Mr. Rohan Adhiya
rohan.adhiya@sgapl.net
+91 98332 19522

www.sgapl.net